

HLA Venture Income Fund (HLAVIF)

Mar 2018

Fund Features

1. Investment Objective

The objective of the fund is to achieve high principal security and steady income by investing in fixed-income instruments. Returns will be comparable to prevailing interest rates but correspondingly, the risks will be significantly lower than that for equities investment.

2. Investment Strategy & Approach

This fund focuses on fixed income securities and money market instruments as well as benchmarked against Maybank's 3 months fixed deposit rate. This fund is suitable for investors who have low to moderate risk profile.

3. Asset Allocation

The fund will invest up to 100% of its NAV in fixed income instruments.

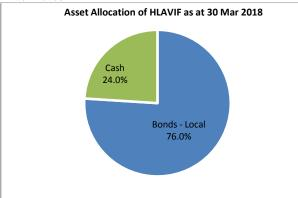
4. Target Market

This fund is suitable for investors who have low to moderate risk profile

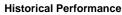
Fund Details

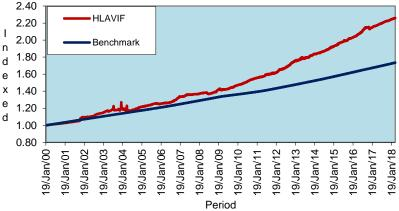
Unit Price (30/3/2018)	:RM2.2601
Fund Size (30/3/2018)	:RM136.1mil
Fund Management Fee	: 0.50% p.a.
Fund Manager	:Hong Leong Assurance Berhad
Fund Category	:Bond
Fund Inception	:19 Jan 2000
Benchmark	:3-month Fixed Deposit Interest Rates
Frequency of Unit Valuation	:Daily

The Company reserves the right to change the Fund Management Fee (% p.a.) by giving the Policy Owner ninety (90) days prior written notice.



Top 1	0 Holdings for HLAVIF as at 30 Mar 2018	%
1.	MALAYAN BANKING BERHAD 2 6.30% 25/09/2018	6.7%
2.	ALLIANCE BANK MALAYSIA BHD 1 5.65% 18/12/2020	6.1%
3.	UEM SUNRISE BERHAD 1 4.60% 13/12/2018	4.8%
4.	BGSM MANAGEMENT SDN BHD 2 5.25% 24/12/2020	3.8%
5.	CIMB GROUP HOLDING 2 5.80% 25/05/2021	3.8%
6.	BERJAYA LAND BHD 1 4.85% 16/12/2019	3.7%
7.	HONG LEONG BANK 2 4.80% 24/06/2019	3.7%
8.	GAMUDA BERHAD 2 4.62% 23/04/2021	3.7%
9.	PUTRAJAYA HOLDINGS BERHAD 2 4.58% 26/05/2026	3.7%
10.	GRAND SEPADU NK SDN BHD 1 4.75% 11/06/2020	3.0%
	Total Top 10	43.0%





	YTD	1 month	1 year	3 years	5 years	10 years	Since Inception
HLAVIF	0.98%	0.32%	4.22%	15.88%	27.73%	63.80%	126.01%
Benchmark*	0.80%	0.26%	3.08%	9.71%	16.76%	33.66%	73.55%
Relative	0.19%	0.06%	1.14%	6.17%	10.98%	30.13%	52.46%
*Source: Maybonk							

ource: Maybank

Market Review

In the month of March, local market sentiment improved on the back of the stronger Ringgit. MGS yields moved lower irrespective of US Treasury (UST) movements which was volatile especially prior to FOMC meeting. However post FOMC, UST rallied despite a hike of 25 bps. The 10 years UST closed the month at 2.73%, about a 20bps decrease from the high of the year as a result of Fed maintaining their projection of three rate hikes instead of raising it to four hikes this year. It also benefited from "safe haven" inflows after a sharp drop in U.S. equity markets.

On the local economic front, BNM kept its OPR at 3.25% and February's CPI saw a massive pullback to 1.4% vs. market estimation of 2.7%. This marked its lowest point in 15 months and below the 2.0% mark for the first time since December 2016. Meanwhile, Malaysia's foreign reserves improved to \$103.9bn as of 15 March 2018 (28 February: \$103.7bn).

As for the government guaranteed (GG) and private debt bond space, there were several primary issuances like Putrajaya, Cagamas, Lembaga Pembiayaan Perumahan Sektor Awam (LPPSA), CIMB Thai, CIMB Group Holdings and Public Bank which tapped the market. Generally, yields moved lower, tracking the movement of MGS as demand for secondary GG bonds and higher grade papers had built up. Longer tenure GGs also received better bids in the secondary market since LPPSA scrapped their 20 years and above issuances.

Market Outlook & Strategy

We note that there are no monetary policy committee meetings both in US and Malaysia in April. However, economic data in the US and statements by the Fed or President Trump may affect the sentiment of the US bond market. Meanwhile, the local bond market is expected to be range bound since elections are around the corner. Thus, we expect most investors to stay sidelined.

In the corporate bonds space, there will be one unrated bond and a corporate perpetual looking to tap the market. Apart from this, market is quiet on the primary pipeline front.

We have been participating in a few primary issuances lately while simultaneously taking profit on some of our existing holdings. Thus, our position is quite comfortable at this juncture. Nevertheless, we are prepared to take positions in new issues should the levels be appropriate, while waiting for opportunity to trade on govvies.

Market performance after the elections will largely be dictated by the degree of selling pressure during the campaigning period and the strength of the actual polling results.

Hong Leong Assurance Berhad (94613-X) Level 3, Tower B, PJ City Development, No. 15A, Jalan 219, Seksyen 51A, 46100 Petaling Jaya, Selangor. Telephone 03-7650 1818 Fascimile 03-7650 1991 Customer Service Hotline 03-7650 1288 Customer Service Hotfax 03-7650 1299



HLA Venture Income Fund (HLAVIF)

Actual Annual Investment Returns for the Past Five (5) Calendar Years

Year	2013	2014	2015	2016	2017
Benchmark	3.1%	3.2%	3.2%	3.1%	3.0%
HLAVIF- Gross	5.4%	5.8%	6.5%	6.9%	5.3%
HLAVIF - Net	4.5%	4.8%	5.5%	5.8%	4.4%

Net returns are adjusted for tax and fund management fees.

Those are the actual returns in the past five (5) years, or since inception if shorter, and are strictly the performance of the investment-linked fund. Thus, the returns are not earned on the actual premium paid of the investment-linked product.

Investment Risks

All investments carry risks. Policy Owners must be prepared to accept certain degree of risk associated with this Investment. The following are the nonexhaustive list of risks associated to this fund.

1. Market Risk

Market risk stems from the fact that there are other economy-wide perils, which threaten all businesses. It is mainly caused by uncertainties in the economy, political and social environment.

2. Liquidity Risk

Liquidity risk is the risk that the fund invested cannot be readily sold and converted into cash. This may arise when the trading volume is low and/or where there is a lack of demand for the security.

3. Credit Risk

This refers to the possibility that the issuer of a security will not be able to make timely payments of interest or principal repayment on the maturity date. The default may lead to a fall in the value of the funds.

4. Interest Rate Risk

The level of interest rates has an impact on the value of investments. Any increase in rates will lead to a fall in the value of securities, thus affecting the value of the funds.

5. Country Risk

The foreign investment of a fund may be affected by the political & economic conditions of the country which the investments are made.

6. Currency Risk

This risk is associated with investments that are denominated in foreign currencies. Fluctuation in foreign exchange rates will have an impact on the value of the funds.

Risk Management

The Company has in place its Authorized Investment Framework which forms part of the Risk Management process. The authority framework will cover the nature and scope of the investment authority that is exercisable by various parties in managing the Company's investments. Besides this, sensitivity and stress testing is conducted to inform the Company's management the profit & loss profiles of their investments under different pre-defined risk scenarios and the necessary action to be taken if the potential losses exceed the Company's risk tolerance level.

Basis of Unit Valuation

- 1. The assets of every fund are to be valued to determine the value at which units of a particular fund can be liquidated or purchased for investment purposes.
- 2. The unit price of a unit of a fund shall be determined by the Company but in any event shall not be less than the value of fund of the relevant fund (as defined below), divided by the number of units of the given fund in issue on the business day before the valuation date, and the result adjusted to the nearest one hundredth of a cent.
- 3. The maximum value of any asset of any fund shall not exceed the following price:
 - (a) The last transacted market price at which those assets could be purchased or sold on the business day before the valuation date; or
 - (b) In the case of securities for which market values are not readily available, the price at which, in our Investment Manager's opinion, the asset may have been purchased on the business day before the valuation date;
 - plus any expenses which would have been incurred in its acquisition.
- 4. To ensure fair treatment to all unit holders, the cost of acquiring and disposing of assets is recouped by making a transaction cost adjustment to the net asset value per unit.

Exceptional Circumstances

The Company reserves the right to defer the payment of benefits (other than death benefit) under this Policy for a period not exceeding six (6) months from the date the payment would have been normally effected if not for intervening events such as temporary closure of any Stock Exchange in which the fund is invested which the Company, in its discretion, may consider exceptional.

Basis of Calculation of Past Performance

The historical performance of the fund is calculated based on the price difference over the period in consideration compared to the older price of the period in consideration.

 $\frac{\text{Unit Price}_{t} - \text{Unit Price}_{t-1}}{\text{Unit Price}_{t-1}}$

Others

HLA Venture Income Fund is managed by Hong Leong Assurance Berhad (HLA). Any amount invested in this fund is invested by HLA on behalf of Policy Owner in equity, fixed income, collective investment scheme, foreign asset, derivatives and money market instrument/s. If the financial institutions and/or corporations issuing the equity, fixed income, collective investment scheme, foreign asset, derivatives and money market instruments defaults or insolvent, the Policy Owner risks losing part or all of his/her amount that were invested into the instruments on his/her behalf by HLA.

THIS IS AN INSURANCE PRODUCT THAT IS TIED TO THE PERFORMANCE OF THE UNDERLYING ASSETS, AND IS NOT A PURE INVESTMENT PRODUCT SUCH AS UNIT TRUSTS.

Disclaimer:

Policy Owner must evaluate your options carefully and satisfy yourself that the investment-linked fund chosen meets your risk appetite. Past performance of the fund is not an indication of its future performance. The intention of this document is to enable Policy Owner to better understand the fund features and details in order to assist Policy Owner to making an informed decision. This document shall not be construed as professional advice on investment choices.